Pricing of Commodity Futures Contract by Using of Spot Price Jump-Diffusion Process¹

Hossein Esmaeili Razi ²	Rahim Dallali Esfahani ³
Saeid Samadi ⁴	Afshin Parvardeh ⁵

Abstract:

Futures contract is one of the most important derivatives that is used in financial markets in all over the world to buy or sell an asset or commodity in the future. Pricing of this tool depends on expected price of asset or commodity at the maturity date. According to this, theoretical futures pricing models try to find this expected price in order to use in the futures contract. So in this article, three futures pricing models have been considered. In the first model, one-factor pricing model without spot price jump has been presented. In this model futures price of commodity is a function of spot price and remaining time to maturity. In the others, the models have been expanded by using jump-diffusion processes and stochastic jump in spot price. Then, to empirically study the models, NYMEX WTI crude oil futures price data has been used and parameters have been estimated with Kalman filter algorithm. The empirical results show that the one factor model with uniform jump is suitable to explain the crude oil spot price behavior and its futures price. This model and estimated parameters provide the useful tool to predict NYMEX WTI oil future prices.

Keywords: futures contract, spot price, jump-diffusion, Kalman Filter, Oil futures.

JEL Classification: G13,Q49,C10

1- Introduction

Development of financial tools in a few recent decades has been one of the most important factors to develop of financial markets. Parts of the financial tools that have a strong role in the development of financial

¹ - This paper has extracted from Ph.D. thesis at University of Isfahan

² - Corresponding Author. Ph.D. Candidate in Economics, University of Isfahan. Email: h.esmaeili.r@gmail.com

³- Professor in Economics, University of Isfahan. Email:rateofinterest@yahoo.com

⁴⁻ Associate Professor in Economics, University of Isfahan. Email:samadi_sa@yahoo.com

⁵- Associate Professor in Statistics, University of Isfahan. Email:a.parvardeh@gmail.com

6

markets are "Derivatives". Derivatives are transactions that related to the coming date and they are tools that react to the uncertainty and instability in prices (Esposito Elena, 2011: 1). The contracts are used to risk control in the trading of precious metals, energy, agricultural products, stocks, currencies and other commodities and assets (McDonald, 2006: 2).

Despite the many applications of derivatives in the financial markets, pricing these tools is one of the most important challenges of traders in derivatives markets. Theoretical studies of pricing derivatives tools had much progress through the efforts of Merton (1973) and Black-Scholes (1973). Black-Scholes and Merton provided basic possibilities for the application of mathematics and probability in derivatives.

Futures contract is one of the widely used derivative tools in the financial and commodity markets all over the world. Futures is a contract that the holder undertakes to buy or sell an asset or commodity of the contract at a determined date. This tool is used in many derivative markets in the world including Iran Mercantile Exchange.

Concurrent with the development of futures contract trading in derivative markets, theories of futures contracts pricing are also in expanding by supporting of referred theoretical and experimental literature. But there is lack of such studies in Iran. Since these contracts don't have long life in Iran, current study will focus to provide some theoretical models of future pricing and empirical testing of the models.

Study in these models, not only provide some theoretical framework to pricing of derivatives for other studies, but also provide useful tools to prediction of spot price and futures price of commodity like gold, oil cooper and so on that traded in financial and commodity markets.

Since the derivative tools are defined on the underlying commodity, so their pricing behavior also will be adherent of underlying commodity pricing behavior. This relationship is known as the pricing of derivative tools (Bjork, 2003: 4). Extracting of this relationship depends on expected price of asset or commodity at the maturity date. According to this, theoretical futures pricing models try to find this expected price in order to use in the futures contract. So in the current study, one-factor futures pricing model will be presented by using the spot price of commodity on the basis of Ross (1995) and Schwartz (1997) studies. In this model, commodity spot price dynamics follows the Mean Reversion Process without the jump to find the Futures price. In addition to this model, two other one factor pricing models will be presented as a contribution of the

Pricing of Commodity Futures Contract by Using of Spot	7
--	---

original model. In these two models, it is assumed that the spot price of the goods has stochastic jump with exponential or uniform jump amplitude probability distribution. In order to achieve futures price by assuming of jump in spot price of commodity, Duffie-Pan-Singleton approach has been used. Moreover, it was assumed that traders in these markets are risk neutral. Assuming the risk neutral is a facilitating tool to obtain the futures price (Hull, 2012: 412).

In order to experimental test of the proposed models, New York Mercantile Exchange crude oil futures prices data will be used in this study and parameters are estimated with Kalman filter algorithm and maximum likelihood function. Selection of NIMEX WTI crude oil futures contract to experimental study is due to importance of oil exporting for Iran's economy and importance of NIMEX WTI futures contracts in the derivatives markets all over the world. The estimation of parameters help us to select best one factor model to predict oil future price. And also, Prediction of oil future price can help the oil exporting country like Iran to make the best decision about oil sale.

2- Literature Review

Studies on the pricing of derivatives are classified according to types of derivative instruments and technique used for valuation. It is merely considered studies for futures pricing.

Schwartz (1997) in "The Stochastic behavior of commodity prices: implications for valuation and Hedging" has suggested one factor futures pricing model. In this model, futures price is a function of commodity spot price and remaining time to maturity. In this article, parameters of model have estimated by Kalman filter for futures markets of oil, copper and gold.

Schwartz and Smith (2000) have provided a two factor model for commodity futures pricing in their study. In this article, spot price in short term follows mean reverting process and the long-term equilibrium spot price in the model is also stochastic. Both of two presented factors in model are directly invisible but they are estimated by futures and spot prices. Parameters of the model are estimated by oil futures contracts data.

Dempster et al (2015) study futures pricing with jump in "long and short term jumps in Commodity Futures Prices". Dempster et al added exponential jump on Schwartz and Smith (2000) model to provide a model for commodity futures. Finally, with regard to an empirical model for oil and copper futures markets by using likelihood ratio test, results show that models with jumps in the pricing of commodity futures have better performance than models without jump.

In our article, Schwartz one factor model is presented by adding jump to stochastic behavior of commodity price. For this contribution is assumed that spot price of the commodity has stochastic jump with exponential and uniform jump amplitude probability distribution. Spot price jump with uniform distribution in our model is different from added jump by Dempster et al (2015) to Schwartz-Smith model. The advantage of uniform distribution to explain the amplitude of jump is the possibility of this distribution to simultaneously study of the increasing and decreasing jumps against the exponential distribution.

3-Theoretical Framework

8

3-1- One-factor futures pricing model without spot price jump

In the one-factor futures pricing model, Expected price of commodity at the maturity date is used as a futures price and spot price of commodity is used as a determinant factor of futures price. One-factor model is provided in the context of the probability space $(\Omega, \mathcal{F}, \mathbf{P})$. In this space, Ω is sample space, \mathcal{F} is a sigma field of Ω subsets that represents the accumulated information flow and P is a probability measure function with maximum amount of 1 on \mathcal{F} . In the model, it is assumed that the spot price of underlying commodity S_t is adherent of the following stochastic differential equation:

$$dS_{t} = \kappa(\beta - \ln S_{t})S_{t}dt + \sigma S_{t}dB_{t}$$
⁽¹⁾

Spot price dynamics in (1) is used to find a futures price $F(T, S_t)$ for a future contract with maturity T in time t. In this regard, if $X_t = \ln S_t$, by using Ito's lemma we can write:

$$dX_t = \kappa (\mu - X_t) dt + \sigma \ dB_t \quad , \qquad \mu = \beta - \frac{\sigma^2}{2\kappa}$$
(2)

Based on this relationship, logarithm of spot price will follow Mean-Reversion Process or Ornstein-Uhlenbeck Process. Where μ represents the mean log price, $\kappa > 0$ is speed of adjustment, σ is the standard deviation from the mean value and B_t is Standard Brownian Process. This relationship shows commodity spot price dynamics and changes over time. The second term of equation (2) shows the spot price volatility where dB_t represents increment of standard Brownian process. In order to extract the relationship of risk neutral price $F(T, S_t)$, using of Equivalent Martingale Measure Q is required and in order to converse the target probability measure P into the equivalent probability measure Q is used of Girsanov conversion $dB_t = N_t dt + dB_t^*$ in (2).

 $dX_t = \kappa(\mu^* - X_t)dt + \sigma dB_t^*$, $\mu^* = \mu + \frac{\sigma N_t}{\kappa} = \mu - \lambda$ (3)

 $\lambda = -\frac{\sigma N_t}{\kappa}$ is the market value of risk for each unit of state variable X_t and it is assumed to be constant. dB_t^* also represents the increment of Standard Brownian Process with regard to the equivalent probability measure. Also, μ^* is the mean value in probability space Q.

Due to the definition of commodity spot price dynamics in the above relationships, Schwartz gets the closed answer of one factor futures price $F(T, S_t)$ with the help of $F(T, S_t) = \mathbb{E}^{Q}[S_T | \mathcal{F}_t]$. Based on this relationship, commodity futures price at maturity T is equal to the expected spot price of the commodity at the time of maturity with regard to accumulated information \mathcal{F}_t up to time t.

$$F(T,S_t) = \exp\left(e^{-\kappa(T-t)}\ln S_t + \mu^* \left(1 - e^{-\kappa(T-t)}\right) + \frac{\sigma^2}{4\kappa} \left(1 - e^{2\kappa(T-t)}\right)\right)$$
(4)
by placing

by placing

$$G(T) = e^{-\kappa(T-t)}$$
, $E(T) = \mu^* (1 - e^{-\kappa(T-t)}) + \frac{\sigma^2}{4\kappa} (1 - e^{2\kappa(T-t)})$

In equation (4), the relationship can be written in its logarithmic form as follows:

 $\ln F(T, S_t) = G(T) \ln S_t + E(T)$

(5)

Equation (5) determines the futures contract price at time t with maturity T. This formula is a closed form answer of stochastic differential equation solution proposed in the one factor model, such that futures price is a function of the current spot price and the time remaining to maturity. The above futures price relationship is a risk neutral price. In other words it is the expected price that is extracted in the absence of Arbitrage (Ross, 1995), (Bjerksund, 1991), (Schwartz, 1997), (Mikosck, 2000) and (Bjork, 2003).

3-2- One-factor futures contract pricing model with spot price jump (exponential jump amplitude)

Introducing Black-Scholes model in 1973 has changed pricing of derivatives empirically and scientifically. Increased interest in the use of this model among market traders and researchers in 1970s also resulted in revealing the shortcomings of this model. Therefore, many efforts made to reform Black-Scholes model that one of the most important efforts, was to

find a futures price by abandoning the assumption of continuity of spot price behavior in Black-Scholes model (Martin, 2007: 3). By abandoning the assumption of continuity, models with jump in stochastic variables such as spot prices were considered. In some of these models, it has been assumed that price changes continuous were associated with jump in a few cases. These models are known as jump-diffusion processes. The term of diffusion refers to the continuous trend of price that can be explained through the standard Brownian process. The process of jump-diffusion is in fact a set of a drift term, a Brownian motion and a compound Poisson process (Tankov, 2004: 265).

In this part of the research, Ross' and Schwartz' one-factor futures pricing model was developed by adding jump into commodity spot price behavior. For this purpose, it is used Daffie-Pan-Singleton (2000) approach to find the futures price relationships.

In order to extract the futures price $F(T, S_t)$, it is assumed that increasing and decreasing jump terms in the commodity spot price are added separately to (1). Therefore, the spot price of the goods follows of mean reversion jump-diffusion process:

 $dS_t = \kappa(\beta - \ln S_t)S_t dt + \sigma dB_t + S_t(e^{J_u} - 1)dN_{u,t} + S_t(e^{-J_d} - 1)dN_{d,t}$ (6) In equation (6), $S_t(e^{J_u} - 1)dN_{u,t}$ represents the process of increasing net jump that follows the Poisson process $N_{u,t}$ with rate η_u . Also the amplitude of increasing stochastic spot price jumps is shown by J_u that follows the exponential probability distribution with rate parameter γ_u . $S_t(e^{-J_d} - 1)dN_{d,t}$ is a decreasing net jump process with a Poisson process $N_{d,t}$ with rate η_d . Also, the absolute value of the amplitude of spot price stochastic reduction jump is shown by J_d that follows the exponential probability distribution with rate parameter γ_d . In this model B_t , $dN_{u,t}$, $dN_{d,t}$, J_u and J_d are independent.

Assuming that X_t is natural logarithm of spot price S_t , i.e. $X_t = \ln S_t$. By using jump-diffusion Ito's lemma for (6) it can be written:

$$dX_t = \kappa(\mu - X_t)dt + \sigma \ dB_t + J_u dN_{u,t} - J_d dN_{d,t} \quad , \quad \mu = \beta - \frac{\sigma^2}{2\kappa}$$
(7)
by using $dB_t = Mdt + dB_t^*$, it is obtained as no-jump model:

$$dX_t = \kappa(\mu^* - X_t)dt + \sigma dB_t^* + J_u dN_{u,t} - J_d dN_{d,t} , \ \mu^* = \mu + \frac{\sigma M}{\kappa} = \mu - \lambda$$
(8)

Using the previous equation that shows the dynamics of spot price in equivalent probability space, the closed answer of futures price $F(T, S_t)$ is obtained by using Daffie-Pan-Singleton approach and application of Affine functions. According to the structure of (8), this equation follows

Pricing of Commodity Futures Contract by Using of Spot ...

the Affine jump-diffusion process. Affine jump-diffusion process (8) has the Exponentially characteristic function related to maturity T and X_t as follows:

$$\mathbb{E}^{Q}\left[e^{uX_{T}}\left|\mathcal{F}_{t}\right] = \exp\left(\phi(T-t,u) + X_{t}\psi(T-t,u)\right)$$

$$\tag{9}$$

the characteristic function is expressed as conditional expectation e^{uX_T} with respect to the flow of information \mathcal{F}_t in equivalent probability space Q where $iz = u \in i\mathbb{R}$. To achive $\phi(T - t, u)$ and $\psi(T - t, u)$ is used follows Riccati equation:

$$\dot{\phi}(T - t, u) = \kappa \mu^* \psi + \frac{1}{2} \sigma^2 \psi^2 + \eta_u k_u(\psi) + \eta_d k_d(-\psi) , \ \phi(0, u) = 0 \tag{10}$$

$$\dot{\psi}(T - t, u) = -\kappa \mu \Rightarrow \psi(T - t, u) = u e^{-\kappa(T - t)} \qquad \psi(0, u) = u \tag{11}$$

 $\psi(T - t, u) = -\kappa \psi \Rightarrow \psi(T - t, u) = ue^{-\kappa(T-t)}$, $\psi(0, u) = u$ (11) In equation (10), $k_u(\psi_X)$ represents $\mathbb{E}[e^{\psi_X J_u} - 1]$ and $k_d(-\psi_X)$ represents $\mathbb{E}[e^{-\psi_X J_d} - 1]$. By assuming the amplitude of positive and negative exponential jump with γ_u and γ_d rate parameters, for $k_u(\psi_X)$ and $k_d(-\psi_X)$, we can write:

considering (11) and (12) the answer of equation (13) is equal to:

$$\phi(T-t,u) = \mu^* \left(1 - e^{-\kappa(T-t)}\right) + \frac{\sigma^* u^*}{4k} \left(1 - e^{-2\kappa(T-t)}\right) \\ + \frac{\eta_u}{\kappa} \ln \frac{\gamma_u - u e^{-\kappa(T-t)}}{\gamma_u - u} + \frac{\eta_d}{\kappa} \ln \frac{\gamma_d + u e^{-\kappa(T-t)}}{\gamma_d + u}$$
(13)

Finally, with respect to $\phi(T - t, u)$ and $\psi(T - t, u)$, the one factor futures price with exponential jump by putting z = -i or u = iz = 1 will be equal to:

$$F(T, S_t) = \mathbb{E}^{Q}[S_T | \mathcal{F}_t] = \mathbb{E}^{Q}[e^{X_T} | \mathcal{F}_t] = \exp\left(\phi(T - t, 1) + X_t \psi(T - t, 1)\right)$$

= $\exp\left[e^{-\kappa(T - t)} \ln S_t + \mu^* \left(1 - e^{-\kappa(T - t)}\right) + \frac{\sigma^2}{4k} \left(1 - e^{-2\kappa(T - t)}\right) + \frac{\eta_u}{\kappa} \ln \frac{\gamma_u - e^{-\kappa(T - t)}}{\gamma_u - 1} + \frac{\eta_d}{\kappa} \ln \frac{\gamma_d + e^{-\kappa(T - t)}}{\gamma_d + 1}\right]$ (14)

This relation is expected price of commodity at the maturity date that can be used as a futures price.

3-3-One-factor futures contract pricing model with spot price jump (uniform jump amplitude)

Governing institutions on asset transactions impose restrictions on price changes or in other words exercise control over price in order to prevent large jump in daily trading. With regard to the adherence of futures price to the spot price of commodity, limitations imposed on the spot price jump 12 H. Esmaeili Razi, R. Dallali Esfahani, S. Samadi and A. Parvardeh

will be affected on futures prices. Accordingly, in this section, one factor futures pricing model will be extract by taking restriction of spot price jump. For this purpose, it is assumed that the spot price of the commodity follows Merton jump-diffusion model (1976), which the diffusion component has a geometric Brownian motion. In the jump component, it is assumed that the size of jump follows the uniform distribution with positive and negative bounds for increasing and decreasing jumps. The advantage of using a uniform distribution to explain the amplitude of jump is the possibility of this probability distribution to simultaneously study of the increasing and decreasing jumps against the exponential distribution. $dS_t = \beta S_t dt + \sigma S_t dB_t + S_t (e^J - 1) dN_t$ (15)

In equation (15), stochastic behavior of spot price will be displayed based on geometric Brownian motion. In this equation, parameter β is a constant value and reflects the spot price expected rate of return that is called Mean Rate of Return or Drift Term and it is expressed as a percentage. Also, σ in this equation represents the standard deviation of the rate of return. According to the standard deviation σ which is also known as volatility, $\sigma S_t dB_t$ reflects the spot price changes of commodity to the expected value. B_t is also the standard Brownian motion in the stochastic behavior of spot price. $S_t(e^J - 1)dN_t$ represents a pure jump process, in which the number of jump follows of Poisson process N_t with rate η . Also the amplitude or size of the stochastic spot price jump is shown by J that follows the uniform probability distribution with the upper bound U and the lower bound D. In this model, dB_t and dN_t and J are also independent of each other.

Assuming that X_t is the natural logarithm of spot-price S_t , i.e., $X_t = \ln S_t$. By using Ito's lemma jump-diffusion for (15) it can be written:

$$dX_t = \mu dt + \sigma \, dB_t + J dN_t \quad , \quad \mu = \beta - \frac{\sigma}{2} \tag{16}$$

In order to satisfy the no arbitrage condition, martingale equivalent measure is used by $dB_t = dB_t^* - Mdt$. *M* is the risk market value of a spot price and $\mu^* = \mu - M$. By substituting in (16) it will be achieved:

 $dX_t = \mu^* dt + \sigma \, dB_t^* + J dN_t$

characteristic function of jump-diffusion process will be achieved by using Riccati differential equations $\phi(T-t,u)$ and $\psi(T-t,u)$ at maturity T with initial value X_t .

 $\mathbb{E}^{Q}[e^{uX_{T}}|\mathcal{F}_{t}] = \exp(\phi(T-t,u) + X_{t}\psi(T-t,u))$ (18) Where: Pricing of Commodity Futures Contract by Using of Spot ...

$$\dot{\psi}(T-t,u) = 0 , \quad \psi(0,u) = u$$

$$\dot{\phi}(T-t,u) = \mu^* \psi + \frac{1}{2} \sigma^2 \psi^2 + \eta k(\psi) , \quad \phi(0,u) = 0$$
(19)
(20)

To extract $\phi(T - t, u)$, first $k(\psi)$ should be calculated with respect to the uniform distribution of jump size in both decreasing jump bound of spot price D and increasing jump bound of spot price U:

$$k(\psi) = \int_{D}^{U} \left(e^{\psi J} - 1 \right) \frac{1}{U - D} dJ = \frac{e^{u U} - e^{u D}}{(U - D)u} - 1$$
(21)

Finally,
$$\varphi(I - t, u)$$
 is equal to:

$$\phi(T-t,u) = \mu^* u(T-t) + \frac{1}{2}\sigma^2 u^2(T-t) + \eta \left(\frac{e^{u U} - e^{u U}}{(U-D)u} - 1\right)(T-t)$$
(22)

By placing (19), (22) and z = -i in (18), the commodity futures price with uniform spot price jump is derived as follows:

 $F(T,S_{\star}) = \mathbb{E}^{Q}[S_{\tau}|\mathcal{F}_{\star}] = \mathbb{E}^{Q}[e^{X_{T}}|\mathcal{F}_{\star}]$

$$= S_t \exp\left[\left(\mu^* + \frac{1}{2}\sigma^2 + \eta \left(\frac{e^U - e^D}{(U - D)} - 1 \right) \right) (T - t) \right]$$
(23)

futures price in (23), represents the expected spot price of commodity on the maturity T with using the available information at time t. (Duffy, Pan and Singleton, 2000), (Vilaplana, 2003), (Kartea and Figueroa, 2005) and (Dempster, Medova and Kai Tang, 2009)

4- Experimental study of futures pricing models

4-1- State Space Models and Kalman Filter

According to the theoretical models of futures pricing in the previous section, experimental study of these models will be considered in this part. In order to experimental study of these models, it will be used Kalman filter on NIMEX oil futures data. Kalman filter has been used in some time series models as state space models. Once a model has specified in the form of state space, the Kalman filter algorithm is used to estimate, forecast and smooth of the estimates (Harvey, 1991).

Kalman filter is a recursive approach to estimate the parameters of the state space model and filter the latent variable by maximizing the likelihood function (Lee, 2010). A state space model comprises two sets of equations titled measurement equation and state equation. Measurement equation is used to explain the association between observable and unobservable variables and Transition equation is used to describe the dynamics of unobservable variables. Accordingly, a linear state space model is:

$$y_t = Z_t X_t + D_t + \varepsilon_t \qquad t = 1, \dots, T$$
(24)

 $X_t = L_t X_{t-1} + V_t + \tau_t$ t = 1, ..., T (25) equation (24), is the measurement equation and the observable variables in this model are shown by the N × 1 vector of y_t . Observable variables through this equation are associated with unobservable m State Variable. In other words, X_t is a m × 1 vector of unobservable variables. Z_t is $N \times m$ matrix and D_t is N × 1 vector . In this equation, it is assumed that ε_t is a N × 1 vector of serially uncorrelated disturbances with a normal distribution with zero mean and N × N matrix of variance-covariance H_t .

Dynamics of state variables appear in the equation (25) with titled of transition equation or state equation. Kalman filter according to the invisibility of state variables, estimates them by using the Markov process. In this equation L_t is a $m \times m$ matrix and V_t is a $m \times 1$ vector. τ_t is a $m \times 1$ vector of serially uncorrelated disturbances with a zero mean normal distribution and $m \times m$ matrix of variance-covariance Q_t .

In the Futures pricing models presented in the previous section, the spot price in the no-jump model has a normal distribution and the Kalman filter algorithm can be used to filter the state variable vector and to estimate its parameters. Since the Kalman filter algorithm is used to calibrate the linear state space model with normal disturbances, by ignoring the assumption of normality, there is no guarantee to calculate the average value of state vector by the Kalman filter. Therefore, using the Kalman filter in this set of models won't have good results. In this study, to calibrate this group of models with jump in commodity spot price, the Importance State Space Form (ISSF) will be used. This approach has been used by Dempster, Medova and Tang. In this approach, the different state equations variancecovariance matrix and Importance likelihood function will be used.

4-2- Parameters estimation and filtering the crude oil state vector

NIMEX crude oil futures contract is signed on west Texas intermediate crude oil with CL symbol. CL contract is active for six days a week. In this study, the New York Mercantile Exchange crude oil futures daily data for the period third in January 2012 to sixteenth in July 2015 will be used. At this time, it is applied 893 daily data of crude oil futures price for one, three, five, seven and nine month maturity contract. In other words, in this group of data is N = 5 and each contract consists of 893 observed futures prices.

In order to estimate the parameters of one factor pricing model by the Kalman filter, it is imperative that pricing models are specified in state space form. Accordingly, the measurement equation could be derived by using the one factor pricing relationship extracted in (4) and (5) at time t = 0 and placing $X_t = \ln S_t$.

$$y_t = Z_t X_t + D_t + \varepsilon_t \qquad t = 1, \dots, NT \qquad (26)$$
$$y_t = \lim_{t \to \infty} E(T, Y_t) \qquad i = 1, \dots, NT \qquad (27)$$

$$D = [F(T_i)] = \left[(u - \lambda)(1 - e^{-\kappa T_i}) + \frac{\sigma^2}{2} (1 - e^{2\kappa T_i}) \right]$$
(28)

$$Z_{t} = [G(T_{i})] = [e^{-\kappa T_{i}}]$$
(29)

In the one factor pricing model, spot price in (2) is used to specifying the transition equation. Accordingly, the transition equation is:

$$X_t = L_t X_{t-1} + V_t + \tau_t \qquad t = 1, \dots, NT$$
(30)

$$L_t = (1 - \kappa \Delta t) V_t = \kappa \mu \Delta t \qquad \tau_t = \sigma \Delta B_t \tag{31}$$

According to the specified measurement and transition equation, we can use oil futures price data to estimate the parameters of models. MATLAB software is used to estimate the parameters and filter the state vectors. The results of all three models are reported in Table (1).

In one factor pricing model without jump, it is assumed that the logarithm of spot price follows the mean-reversion process. According to the result, all three parameters include the equilibrium level or mean log price (μ), the speed of adjustment (κ) and the volatility of the oil log spot price (σ) are statistically significant at significance level of 5 percent. So, log of the spot price follows the mean-reversion process with 3/45 mean log price. If the futures data for the closest maturity contract be considered as a proxy of oil spot price, it would be expected that the mean log price is around 4/46, while this parameter, was estimated 3/45. This can be due to decrease of crude oil prices in 2015. The speed of adjustment towards equilibrium (κ) in this model is estimated 0/31. The value of this parameter indicates 0/31 adjustment of deviation from equilibrium log spot price in the period dt.

ثرٍوَہ شیکاہ علوم انسانی و مطالعات فرسبنی برتال جامع علوم انسانی

One factor model without jump		One factor model with exponential jump				One factor model with uniform jump					
name	Parameter estimation	Standard error	t test	name	Parameter estimation	Standard error	t test	name	Parameter estimation	Standard error	t test
μ	3/457	0/505	6/84	μ	3/447	0/622	5/542	μ	-0/263	0/322	-0/81
σ	0/347	0/079	4/38	σ	0/074	0/088	0/839	σ	0/129	0/038	3/38
κ	0/315	0/038	8/24	κ	0/314	0/004	74/76	m	-0/304	0/182	-1/67
λ	-0/813	0/577	-1/40	λ	-1/310	0/699	-1/87	η	0/587	0/045	13/18
ε1	0/035	0/000	345/0	η_u	0/020	0/002	8/125	U	0/364	0/128	2/83
ε3	0/022	0/000	-	γu	0/602	0/013	45/62	D	-0/657	0/187	-3/51
ε5	0/010	0/000	-	η_d	0/482	0/426	1/133	ε1	0/049	0/000	246/5
ε7	0/000	0/000	-	γ _d	17/138	0/814	21/04	ε3	0/032	0/000	-
<i>ε</i> 9	0/000	0/000	-	ε1	0/034	0/000	-	ε5	0/015	0/000	-
mean of error	-0/007	0/034		ε3	0/022	0/000	7-	ε7	0/000	0/000	_
			Y	<i>ε</i> 5	0/010	0/000	>	<i>-ɛ</i> 9	0/012	0/000	-
				ε7	0/000	0/000	(mean of error	-0/007	0/048	-
				ε9	0/000	0/000	-				
				mean of error	-0/001	0/033	-				

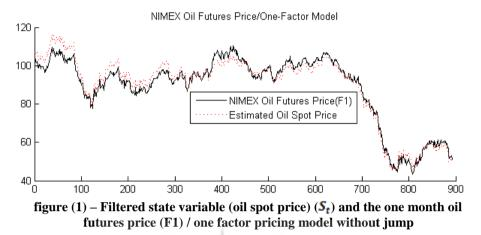
Table(1)-Parameters estimation of one factor futures pricing model by using of NIMEX oil futures price data

Source: The research findings

ثروم شسكادعلوم النابي ومطالعات فرسجي Parameters $\varepsilon 1$, $\varepsilon 3$, $\varepsilon 5$, $\varepsilon 7$ and $\varepsilon 9$, respectively, represent the measurement equation error respect to the oil futures price with maturity of one month (F1), tree months (F2), five months (F3)), seven months (F4) and nine months (F5). The low estimated error and standard deviation of zero or near to zero of these errors, normally occurs in the analysis of the state space and the Kalman filter approach.

In the figure (1), the time trend of the crude oil futures with the closest maturity (F1) and the state variable of oil spot price (S_t) was plotted according to the 893 observations. figure (1) represents the near estimation

of the state variable to the futures price by using the Kalman filter. Accordingly, average prediction error is -0/007 and its standard deviations is 0/034, that is close to zero and desirable.

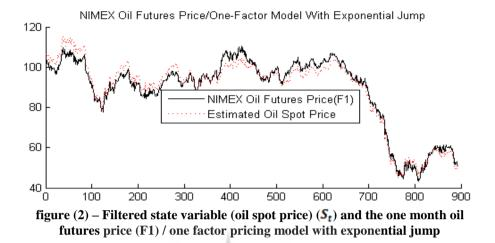


Source: The research findings

Table (1) shows the parameters of one factor futures pricing model with jump by assuming that spot price follows the process of jump-diffusion with stochastic exponential jump amplitude. results are obtained by using importance state space and the Kalman filter. The estimation of mean log price and speed of adjustment in this model are equal to estimation of them in one factor model without jump. But, the volatility of oil log price compared with no-jump model shows a decline due to significance of model's jump component.

In the jump part of the model, the rate of increasing jump number (η_u) , the rate of increasing jump amplitude (γ_u) , the rate of decreasing jump number (η_d) and the rate of decreasing jump amplitude (γ_d) are estimated. Estimated value of η_u in the model is equal to 0/02. Its estimation is significant and it is indicative of the increasing jump in two percent of oil spot price at a specified time period. Estimated value of η_d is not significantly different from zero. The rate of increasing jump amplitude (γ_u) in this model is estimated 0/6. Due to using exponential distribution, the mean of increasing jump size is 1/6. Accordingly, the ratio of average increasing jump size to average log futures price of crude oil with the closest maturity (F1) represents 37% change in the log spot price at the

time of jump, that is not consistent with observations. Rate of decreasing jump amplitude (γ_d) in this model is estimated 17/13.



Source: The research findings

18

Due to decline in oil prices in 2015 is expected that decreasing jump of the model be significant. While the one factor model with exponential jumps has a zero estimate for this parameter. On the other hand, increasing jump amplitude shows 37% change in the log spot price at the time of jump, that is not consistent with observations. So one factor model with exponential jump dose not improve the results of one factor model without jump and use of this model to pricing of NIMEX crude oil futures contract is not recommended.

The results of crude oil one factor pricing model with jump, by assuming the spot price follows the process of jump-diffusion with stochastic exponential jump amplitude have been reported in table (1). According to the specified model and using of Kalman filter algorithm into the importance state space model, the oil mean rate of return (μ), the oil rate of return volatility (σ), the market value of risk respect to one unit of spot price (M), the rate of spot price jump number (η), the upper bound of jump amplitude (U) depends on the uniform distribution of jump size and the lower bound of jump amplitude (D) related to the uniform distribution of jump in the model were estimated. The oil mean rate of return in this model is not significantly different from zero. Volatility of rate of return on oil in the model is estimated equal to 0/12 that is significant at the significance level of 5 percent. According to these two parameters, log price volatilities dX_t is estimated at around 0/12 in the diffusion section. Reducing the value of this parameter in this model respect to the one factor model without jump, indicating absorption part of crude oil log spot price volatility by the jump component. The market value of risk per unit spot price estimated in the model also is not significant.

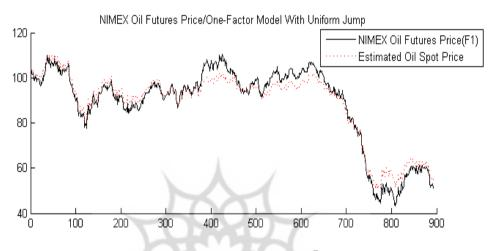


figure (3) – Filtered state variable (oil spot price) (S_t) and the one month oil futures price (F1) / one factor pricing model with uniform jump

Source: The research findings

All three parameters of jump part, include rate of spot price jump number (η), the upper bound of jump amplitude (U) and the lower bound of jump amplitude (D) are statistically significant in this model. Based on the results, the rate of spot price jump number is 0/58. The upper bound of jump size is 0/36 which shows 8 percent change relative to the mean of closest maturity futures log price (16/13). Also the lower bound of jump size is -0/65 which shows 14 percent change in comparison with the mean of closest maturity futures log price.

These results compared with one factor model with exponential jump shows more consistent with observations. Also in comparison with one factor model without jump gives more information about the crude oil price behavior. So, the use of this model is recommended due to better results than two other NIMEX crude oil futures pricing model. In the figure (3), the time trend of the crude oil futures with the closest maturity (F1) and the state variable of oil spot price (S_t) was plotted by using one factor futures pricing model with uniform jump.

5- Conclusions

Parts of the financial instruments that have a strong role in the development of the financial market are derivatives. Among the derivatives tools, futures contracts are one of the most important and repeatedly used in many financial markets all around the world.

Futures Pricing in contact play an important role in covering risk due to the nature of depending to the future of these contracts. In order to provide theoretical pricing models, futures one-factor pricing model of Ross (1995) and Schwartz (1997) have been used as a base model. Then, the base futures one factor pricing model of a commodity has been developed by adding jump to the dynamics of the spot price. To achieve this purpose, two futures one factor model of a commodity were extracted by using stochastic jump size with exponential distribution and stochastic jump size with uniform distribution.

Finally, all three futures one factor pricing model have been experimentally tested and compared by using the Kalman filter algorithm and NIMEX crude oil futures price data. Based on the results of one factor futures pricing model without jump, logarithm of the crude oil spot price followed the mean reversion process.

Logarithm of crude oil spot price in one factor futures model with exponential jump, such as no-jump model, followed mean reversion process in diffusion part. This result confirmed one factor no-jump model. But this model did not have good performance in the jump component of crude oil spot price. However, decreasing jump of the model is expected due to the decline of crude oil price in 2015. While the one factor model with exponential jumps has been estimated zero . So one factor model with exponential jump did not improve the results of one factor model without jump and use of this model to pricing of NIMEX crude oil futures contract is not recommended.

In the one factor futures pricing model with uniform jump, we assume that logarithm of spot price follows the geometric Brownian motion in diffusion part. The results show that adding uniform jump component is significant. These results in compared with one factor model with exponential jump is more consistent with observations. Also this model in

Pricing of Commodity Future	es Contract by Using of Spot	21

comparison with one factor no-jump model gives more information about the oil price behavior. So, the use of this model is strongly recommended due to improved results compared to two other NIMEX crude oil futures pricing model. The estimated parameters in this model not only shows the dynamics of oil price, but also shows the not-continuity of oil price or existence of jump in oil price.

The selected one factor model with uniform jump provides useful tool to predict of oil future price that help the oil exporting country like Iran to make the best decision about oil sale in future. In addition to, study of these models provide theoretical and experimental framework to predict spot price and futures price of other commodity market like gold, iron, cooper and etc.



References

1- Bjerksund,P(1991). Contingent claims evaluation when the convenience yield is stochastic: Analytical Results. Working Paper, Norwegian School of Economics and Business Administration.

2- Bjork, Tomas(2003). Arbitrage Theory in Continuous Time (2ndEdition). London :Oxford University Press.

3- Black, F. and M. Scholes (1973). The pricing of options and corporate liabilities. Journal of Political Economy, 81, 637–659.

4- Carmona Rene and Ludkovski Michael(2004). Spot Convenience Yield for the Energy Markets. Contemporary Mathematics, Volume 351

5- Cartea Alvaro and Figueroa Marcelo(2005). Pricing in Electricity Markets: A Mean Reverting Jump Diffusion Model with Seasonality. Applied Mathematical Finance, 12(4)

6- Dempster M.A.H and Medova Elena and Tang Ke (2015).Long and Short Term Jumps in Commodity Futures Prices.Working Paper, Centre for Financial Research, Judge of Business School

7- Duffie, D., J. Pan and K. Singleton, (2000). Transform analysis and asset pricing for affine jump diffusions. Econometrica 68, pp1343-1376.

8- Esposito, Elena (2011). The Future of Futures. Cheltenham, UK. Northampton, MA, USA. Edward Elgar Publishing

9- Harvey Andrew C(1991). Forecasting, Structural Time Series Models and the Kalman Filter. Cambridge University Press

10- Hull, John c (2012). Options, Futures and Other Derivatives (8thEdition). Canada, Prentice Hall.

11- Lee, Kai Ming (2010). Filtering Non-Linear State Space Models: Methods and Economic Applications. Issue 474 of Tinbergen Institute research series. ozenberg Publishers

12- Martin Matthew Stephen(2007). A Two-Asset Jump Diffusion Model with Correlation. A thesis submitted for the degree of MSc Mathematical Modelling and Scientific Computing. University of Oxford. Exeter College.

13- McDonald Robert (2006). Derivatives Markets (2nd Edition). USA, Addison Wesley.

14- Merton, R. C (1973). The theory of rational option pricing.Bell Journal of Economics and Management Science, Vol. 4(Spring), PP141-183.

15- Merton, R. C (1976). Option pricing when the underlying stock returns are discontinuous. Journal of Financial Economics, 3(1–2), pp125–144.

	Pricing of Commod	lity Futures Contract	by Using of Spot
--	-------------------	-----------------------	------------------

16- Mikosck, Tomas(2000). Elementary Stochastic Calculus.Singapore, London, World Scientific.

17- Ross, S.A(1995). Hedging long run commitments: exercises in incomplete market pricing.Preliminary Draft.

18- Schwartz, E. S(1997). The stochastic behavior of commodity prices: implications for valuation and hedging. The Journal of Finance, LII. No.3, PP.922-973.

19- Schwartz, E. Sand Smith, James E (2000).Short-term variations and long-term dynamics in commodity prices.Management Science, Vol.46, No.7, PP. 893-911.

20- Tankov Peter and Cont Rama(2004). Financial Modelling With Jump Processes. USA. Chapman & Hall/CRC

21- Villaplana Pablo(2003). Pricing Power Derivatives: A Two-Factor Jump-Diffusion Approach. Working Paper. Business Economics Series 05. Universidad Carlos III de Madrid

www.quandl.com/collections/futures/cme-wti-crude-oil-futures

